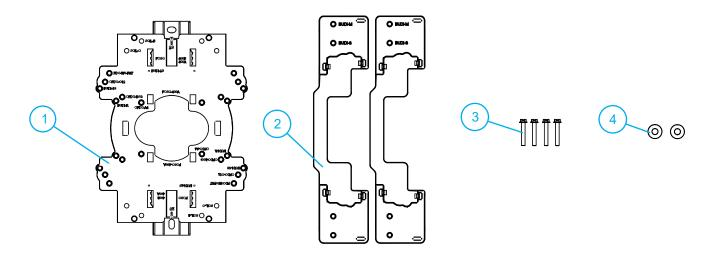


UNIVERSAL BRACKET WITH EXT. BRKT KITS

Applicable for BUDI-S and BUDI-M

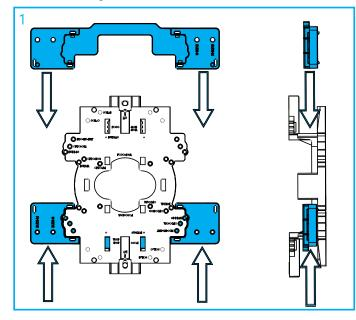
1 Kit content

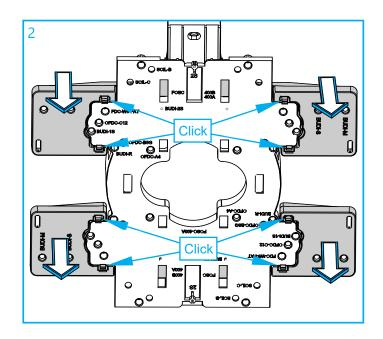


N°	Description	Qty
1	Universal bracket	1
2	Extension bracket	2
3	Screw	4
4	Nylon washer (only used for wall mounting)	2

Note: Mounting hardware (such as screws, plugs, and hose clamps) should be selected according to intended mounting surface (not included in the kit).

2 Prepare/assemble bracket

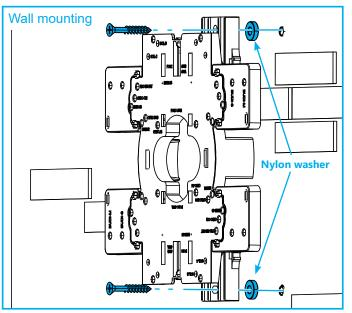


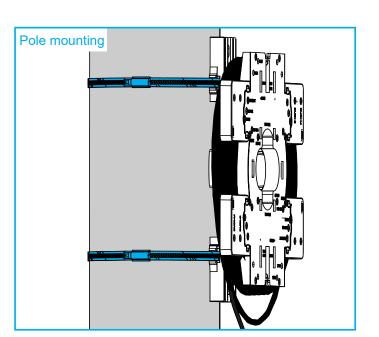


Page 1 of 2

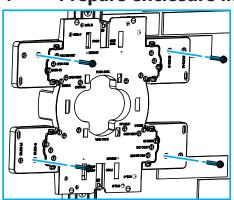
All trademarks identified by [®] are registered trademarks in the US and may be registered in other countries. All third party product names, trademarks and registered trademarks are property of their respective owners. This product may be covered by one or more U.S. patents or their foreign equivalents. For patents, see www.cs-pat.com. This document is not intended to modify or supplement any specifications or warranties relating to CommScope products or services. Visit our website or contact your local CommScope[®] representative for more information. www.commscope.com. For technical assistance, customer service, or to report any missing/damaged parts, visit us at: http://www.commscope.com/SupportCenter.

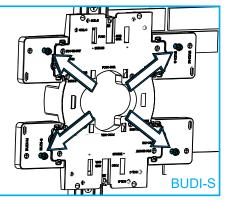
3 Mount bracket

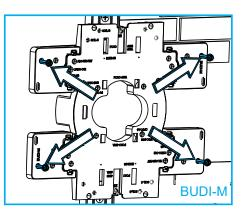




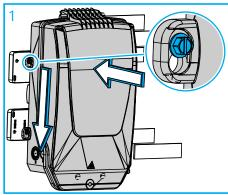
4 Prepare enclosure installation







5 Install enclosure



6 Overlength storage

