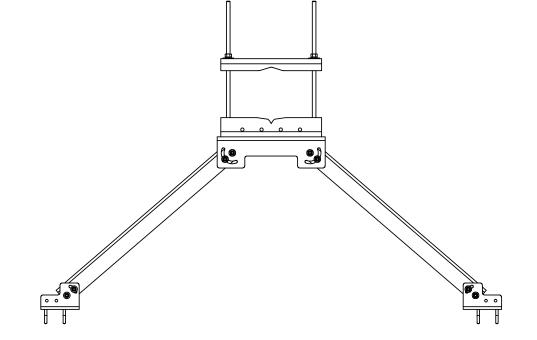
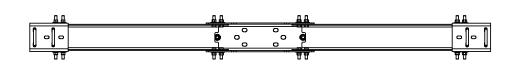
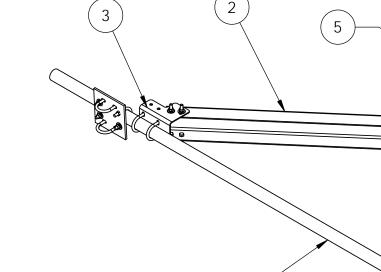
| | 8 | 7 6 | | 5 |
|------|-----------|--|------|-----------|
| ITEM | PART NO. | DESCRIPTION | QTY. | WEIGHT |
| 1 | MTC340501 | Mount Channel | 1 | 23.34 LBS |
| 2 | MTC340502 | Support Arm | 2 | 29.88 LBS |
| 3 | MTC340503 | Mount Channel | 2 | 5.39 LBS |
| 4 | SMU201601 | Large Saddle Mount, 16" Tower Leg | 2 | 22.42 LBS |
| 5 | SMU201602 | CLAMP PLATE | 2 | 15.48 LBS |
| 6 | GUB-4240 | 1/2" X 2-1/2" X 4" GALV U-BOLT | 4 | 0.56 LBS |
| 7 | GB-04205 | 1/2" X 2" GALV BOLT KIT | 16 | 0.16 LBS |
| 8 | GWF-04 | 1/2" GALV FLAT WASHER | 16 | 0.03 LBS |
| 9 | MT38430B7 | 3/4" X 30" GALV Threaded Rod, Grade B7 | 4 | 3.73 LBS |
| 10 | GWF-06 | 3/4" GALV FLAT WASHER | 10 | 0.13 LBS |
| 11 | GWL-06 | 3/4" GALV LOCK WASHER | 8 | 0.04 LBS |
| 12 | GN-06 | 3/4" GALV HEX NUT | 10 | 0.12 LBS |







ORDER PIPE SEPARATELY

4

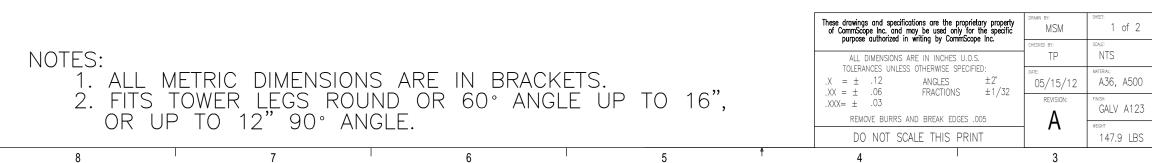
ORDER CROSSOVER KITS SEPARATELY

3

ZONE

REV.

Α

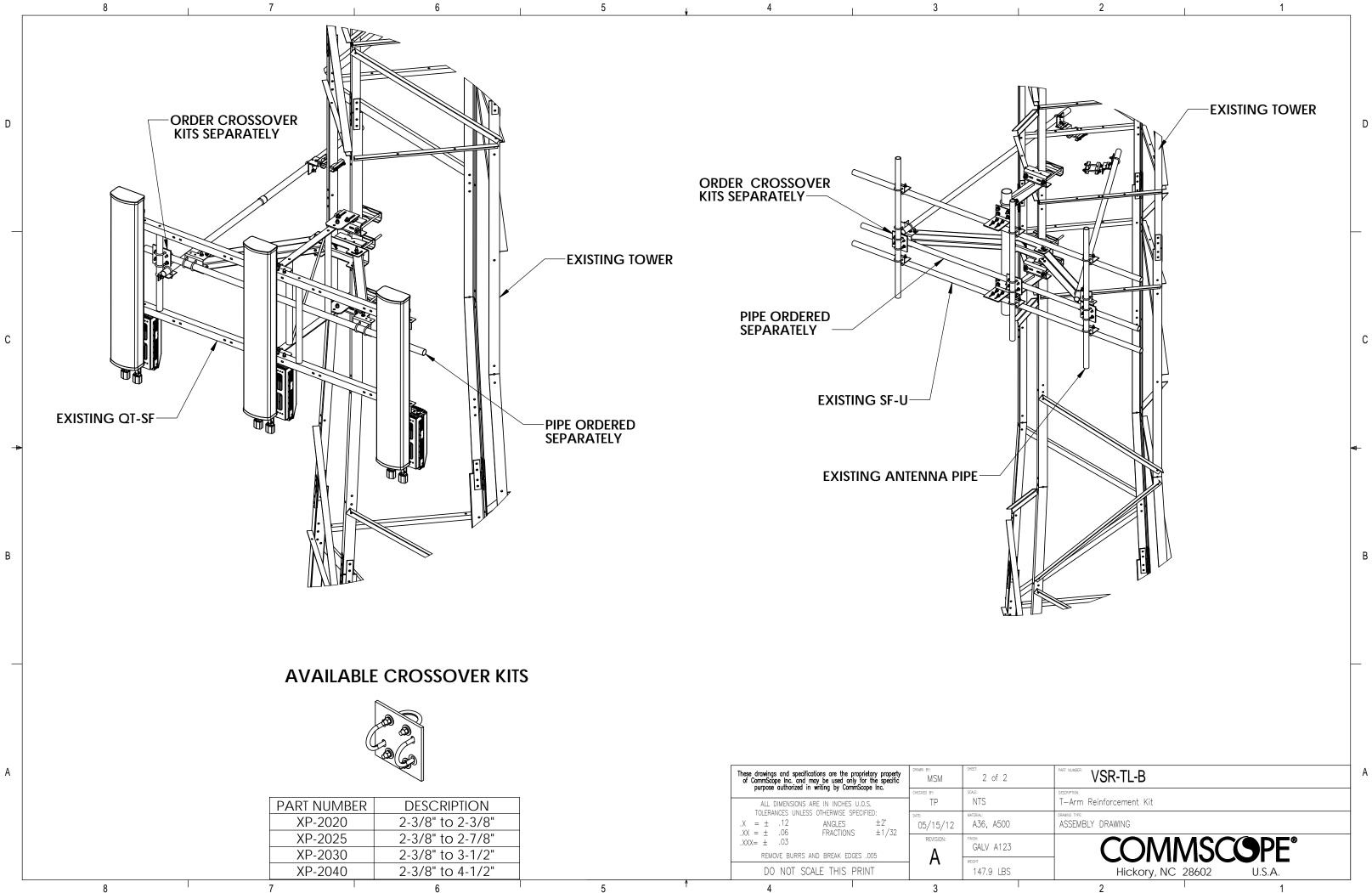


С

В

А

| | 2 | | 1 | |
|------|-----------------------------------|-------|----------|--------|
| | REVISIONS DESCRIPTION | BY | DATE | |
| | INITIAL RELEASE | MSM | 06/11/13 | |
| | 9 10 11 | 12 | | D |
| | | | | С |
| 6 | | | | ■ B |
| ER | | | | |
| of 2 | VSR-IL-B | | | A |
| | V-STABILIZER LARGE LEG TOWER KIT | | | |
| A500 | DRAWING TYPE: ASSEMBLY DRAWING | | | |
| A123 | COMMSC | | ® | |
| LBS | Hickory, NC 28602 | U.S.A | . | |
| | 2 | | 1 | 1 |
| | | | | |



| | VSR-TL-B | | | |
|---|--------------------------|--|--|--|
| | T-Arm Reinforcement Kit | | | |
|) | ASSEMBLY DRAWING | | | |
| 3 | COMMSCOPE® | | | |
| ò | Hickory, NC 28602 U.S.A. | | | |
| Τ | 2 1 | | | |